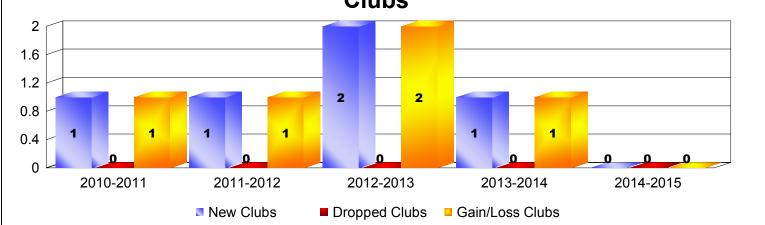
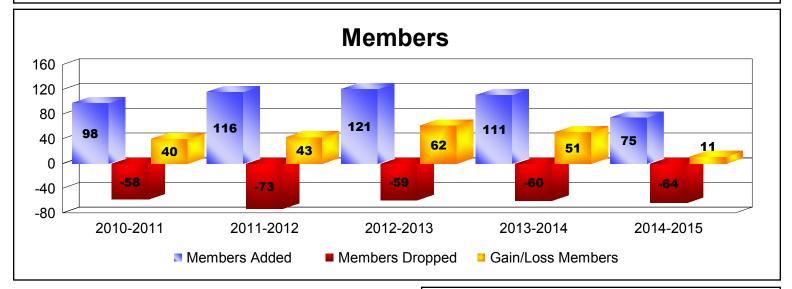
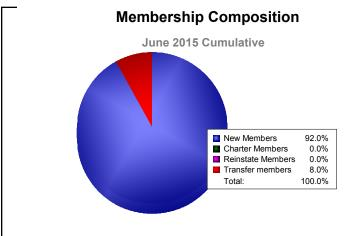
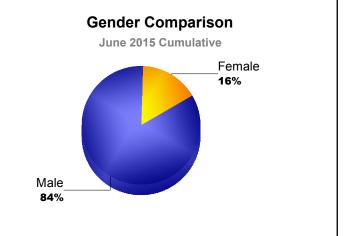
## **District 111SN**

Year	New Clubs	Dropped Clubs	Gain/ Loss	New Members	Charter Members	Reinstate Members	Transfer Members	Total Member	Total Members	Gain/ Loss
			Clubs					Added	Dropped	Members
2010-2011	1	0	1	69	22	0	7	98	-58	40
2011-2012	1	0	1	87	22	1	6	116	-73	43
2012-2013	2	0	2	59	53	1	8	121	-59	62
2013-2014	1	0	1	72	31	0	8	111	-60	51
2014-2015	0	0	0	69	0	0	6	75	-64	11
Average	1	0	1	71	26	0	7	104	-63	41
Clubs										









MBR0065